



Plan for Practice Groups to Support Designated ELD Instruction With Proven Lexia® English Language Development®

How to use this guide

This step-by-step resource will help you:

- Identify your students' instructional needs and priorities based on their performance in the Lexia® English Language Development® program
- Make instructional resource and student grouping decisions for purposeful peer-to-peer conversation practice
- Establish a clear instructional purpose and plan for teacher-facilitated instruction



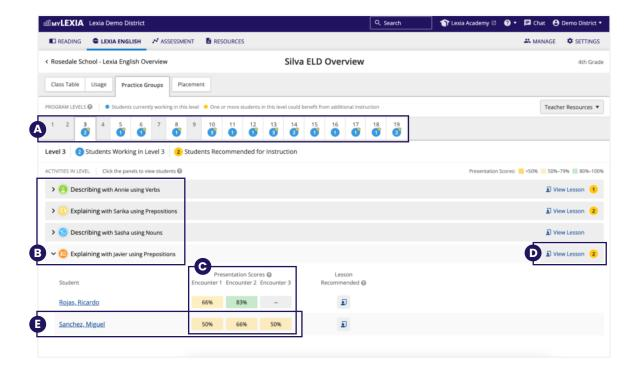
You may use the Practice Groups Report in myLexia® to strategically group students for conversational practice based on a variety of instructional needs and priorities. Consider the following options before reviewing how to access the relevant data within the report on the next page.

	Activity/Level Completion
Prioritize the lessons automatically recommended in the myLexia educator platform.	Prioritize listening and speaking practice with Lexia Lessons® when students have completed an activity and Lexia Skill Builders® delivery when students have completed a full level in the student program.
Offer targeted speaking and listening skills practice for students in need of additional support based on their performance in the student program Personalize instruction and conversation practice to support the varying learning needs of all	 Why? Consolidate knowledge through academic conversations to help students synthesize language skills Support and enrich students' oral and written expression, peer collaboration, and oral presentation skills
V	Why? Offer targeted speaking and listening skills practice for students in need of additional support based on their performance in the student program Personalize instruction and





Identify Instructional Priorities for Designated ELD Using the Practice Groups Report



Current Program Level

Prioritize instruction based on the number of students working in each program level or proficiency band.

- A Refer to **Steps 1 and 2** in the **Practice Groups Report Guide** to determine your students' current program levels.
- B Review the **activity names** to understand what speaking, listening, and grammar skills students in that level are learning (e.g. Explaining with Javier using Prepositions).

Even when students haven't yet started an activity, you can still include them in a lesson group. This will allow them to preview the skills and language frames they will be learning.

Recommended Lessons

Prioritize the lessons automatically recommended in the myLexia® educator platform.

- © Refer to **Step 3** in the **Practice Groups Report Guide** to view students in need of teacher-led instruction to support their learning.
- Refer to **Step 4** in the <u>Practice Groups Report</u> <u>Guide</u> to prioritize lessons to deliver.

80-100% 50-79% below 50% not yet attempted

Activity/Level Completion

Prioritize listening and speaking practice with Lexia Lessons when students have completed an activity and Skill Builder delivery when students have completed a full level in the student program.

E Presentation Scores for all three encounters indicate the activity has been completed. Three encounter scores across all four activities in the level indicate the level has been completed.






Step 2: Select Instructional Resource(s) for Designated ELD

Lexia's teacher-facilitated resources, as a component of Lexia's powerful Adaptive Blended Learning model, provide opportunities to practice the skills introduced in the student program. Lexia Lessons and Lexia Skill Builders can be flexibly integrated into classroom routines based on instructional goals and student needs.

The following instructional resources are available at each program level, accessible from myLexia or in the Lexia English Resources Hub. Choose the resource(s) most relevant to the needs identified in Step 1.


Lexia Lessons for Speaking Practice

Speaking Lessons provide a time for students to do the talking and for teachers to provide corrective feedback, using language frames to support academic conversations.



Lexia Lessons for Listening Practice

Listening Lessons offer students a chance to practice targeted skills in listening comprehension by engaging with select listening passages.




Lexia Lessons Slide Decks

Slide Decks are designed for live participation and can be used as a complement to printable Lexia Lessons in the classroom or in a remote learning environment.



Lexia Skill Builders

Skill Builders help students further engage with content from the student program through writing tasks and speaking routines focused on oral presentation skills.



Step 3: Make Student Grouping Decisions for Designated ELD

Lexia Lessons and Lexia Skill Builders can each be incorporated into classroom routines in a variety of ways, including whole-class instruction, small-group activities, and independent work. Lexia Lessons and each Skill Builder section can be delivered in 10 to 20 minutes and follow the Gradual Release of Responsibility Model (I do - We do - You do) to build student autonomy and competence with the targeted language skills.

Consider the student grouping options below as you determine how to address the instructional priorities identified in Step 1 using the instructional resource(s) selected in Step 2.

	Individual	Small Group	Whole Class
Lexia Lessons	 Why? Target specific skills with individualized instruction to help all students be successful. The personalized approach of Lexia Lessons Slide Decks supports the varying needs of all students. 	Lessons provide educators with guidance on how to facilitate small- group instruction and academic conversation.	 Why? All students can benefit from practice engaging in academic conversations. Engage and motivate students with interactive activities and visual elements by projecting Lexia Lesson Slide Decks in person or through a video conferencing platform.
Lexia Skill Builders	 Why? Several tasks are designed for independent practice in preparation for peer collaboration. 	 Why? Opportunities for peer feedback and collaboration are embedded in the design of Skill Builders. 	 Why? Scaffolding suggestions support Emergent Bilingual students at different stages of language development. Oral presentations increase student talk time.
Both	 Why? A teacher or tutor can serve as a model and conversational partner, targeting specific student needs tasks; activities can be broken down into smaller steps for intensive practice. 	 Why? Students are engaged in conversations right away through the use of language frames, a scaffolding technique embedded in the student program and resources. 	 Why? Language frames are applicable in a variety of academic contexts when content words are swapped in/out. More advanced peers can serve as language models.





Step 4: Establish an Instructional Purpose and Plan for Designated ELD

Lexia Lessons and Lexia Skill Builders can be used for preteaching, teaching, and reteaching. Consider how the instructional priorities, resource(s), student group(s), and instructional purpose will influence your plan for instruction, including:

- Modifications to the activities
- · Additional scaffolding students may require
- Delivery of the material (when, where, and how)
- Preparation required
- Plans to evaluate student progress

Preteaching	Teaching (Targeted Support)	Reteaching (Conversation Practice and Enrichment)
Why?	Why?	Why?
 Exposing students to content they will encounter in the student program supports motivation and success in activities. Building background knowledge 	 Providing explicit instruction supports students with the precise skills they encounter in the student program. Target specific speaking and 	 Reinforcing concepts and skills from the student program through conversation practice, oral and written expression, peer collaboration, and oral presentations consolidates learning and increases language application across a variety of contexts.
and schema through scaffolded instruction supports student learning.	listening skills when students are identified as needing additional support.	



Contact the Lexia California Team to learn more.



Lexia

Lexia®, a Cambium Learning Group company, is a leader in science of reading-based solutions. For 40 years, the company has focused on pre-K-12 literacy and today provides solutions for every student and educator. With a complete offering of professional learning, curriculum, and embedded assessment, Lexia helps more learners read, write, and speak with confidence. For more information, visit www.lexialearning.com.

